

Ref No. APMT/ENV/MoEF&CC/EC&CRZ/20-21/19

Dated: 7-Dec-2020

To,

The Principal Chief Conservator of Forests (C), Ministry of Env., Forest and Climate Change Regional Office (Western Zone), Kendriya Paryavaran Bhawan, E-5 Arera Colony, Link Road-3, Ravishankar Nagar, Bhopal-462016

Sub: Submission of Six-Monthly Compliance Status of Environmental & CRZ Clearance Report for APM Terminal- Pipavav, Rajula- Gujarat.

Ref:

- 1. Environmental Clearance Letter No.: 10-91/2009-IA.III, dated; 5 June 2012.
- 2. EC Amendment Vide No. 11-91/2009-IA.III, dated; 18 Feb 2014.
- 3. EC Amendment Vide No. 11-91/2009-IA.III, dated; 30 March 2015.
- 4. EC Amendment Vide No. 11-91/2009-IA.III, dated; 02 Sep 2019.

Δ

DIPAN

Respected Sir,

With reference to the above subject, please find enclosed Six- Monthly (Half Yearly) Environmental Clearance (EC) and CRZ Clearance Compliance Status report for the period of April-2020 to September-2020 along with Environmental Parameters Report and Corporate Social Responsibility status report.

This is for your kind information & record please.

Kindly acknowledge the receipt of these reports.

0

Thanking You,

Yours faithfully

For APM Terminals, Gujarat Pipavav Port Limited

Sanjay Singh **Head of HSSE Improvement APM Terminals**, Pipavav Post- Rampara-2, Taluka-Rajula

APM TermiDistricter Amreli, Pipavav Port-365560 Gujarat Pipavav Port Ltd. Post Office : Rampara No.2 Via : Rajula District - Amerli, Gujarat - 365 560 India CIN : L63010GJ1992PLC018106 T +91-2794 - 302400 F +91-2794 - 302413 www.apmtplpavav.com

Continued....

APM TERMINALS

CC:

- 1. **The Chairman, Zonal Office**-Central Pollution Control Board, Parivesh Bhavan, Opp. VMC ward Office No. 10, Subhanpura, Vadodara-390023
- 2. The Member Secretary, Gujarat Pollution Control Board, Paryavaran Bhavan, Opp. Bij Nigam, CHH Road, Sector 10A, Gandhinagar, Gujarat 382010.
- 3. **The Regional Officer,** Gujarat Pollution Control Board, Swastik Complex, 1st Floor, Plot No. 1616/1617, Near Vir Mokhadaji Circle, Ghogha Road, Bhavnagar-364001(Gujarat).
- 4. **Director (IA-III),** Monitoring Cell, Ministry of Environment, Forest & Climate Change, CGO Complex, Lodhi Road, New Delhi-110003.

Encl: EC & CRZ Compliance Report (April-2020 to September-2020)

APM Terminals Pipavav

Gujarat Pipavav Port Ltd. Post Office : Rampara No.2 Via : Rajula District - Amerli, Gujarat - 365 560 India CIN : L63010GJ1992PLC018106 T +91-2794 - 302400 F +91-2794 - 302413 www.apmtpipavay.com

SIX MONTHLY COMPLIANCE REPORT

OF

ENVIRONMENT & CRZ CLEARANCE

GUJARAT PIPAVAV PORT LIMITED

(APM TERMINAL-PIPAVAV)

At

RAJULA, DISTRICT- AMRELI

GUJARAT

Submitted to:

Ministry of Environment Forest & Climate Change, (WR Office) Bhopal Ministry of Environment Forest & Climate Change, New Delhi Central Pollution Control Board, Zonal Office (Vadodara) Gujarat Pollution Control Board-Bhavnagar/Gandhinagar (HO)

> Submitted by: APM Terminals Pipavav Gujarat Pipavav Port Ltd. Post Office- Rampara No.2, Village- Rajula District- Amreli, Gujarat-365560-India

PERIOD: APRIL 2020- SEPTEMBER 2020

<u>Contents</u>

Sr. No.	Title	Page No.
1	Introduction	3-3
2	Compliance status of Environmental & CRZ Clearance for GPPL	4-12
3	Meteorological Data of GPPL	13-14
4	Environmental Monitoring at GPPL	15-15
5	Hazardous Waste Management	16-16
6	Bio Medical Waste Management	16-16
7	COVID-19 Update	16-16
8	Green Belt Development	16-17
9	Pollution Control Measures at GPPL	18-20
10	Green Belt Photographs	21-21

<u>List of Annexure</u>

Sr. No.	Annexure Details	Page
1	Environmental Quality Monitoring Results	
2	Corporate Social Responsibility Report	

Page 2 of 26

1.0: Introduction:

- 1. Gujarat Port Pipavav is operated by APM Terminals, part of the A.P. Moller-Maersk Group, one of the largest container terminal operators in the world.
- 2. APM Terminals operate a network of 76 ports globally.
- 3. Port Pipavav is in Saurashtra region in the state of Gujarat, 152 nautical miles northwest of Mumbai (less than ten hours steaming time) on the west coast of India. Approximately 140 kilometers southwest of Bhavnagar, situated at a latitude of 20°54'N and a longitude of 71°30'E. Port Pipavav is an all-weather port in the state of Gujarat and provides immediate access to a rich hinterland and key markets in northwest India.
- All the operation related permits, including Environmental Clearance, Forest Clearance, CRZ Clearance from MOEF&CC and consents from Gujarat Pollution Control Board, are in place.
- Annual Environmental quality monitoring in & around the port site is being done by M/s. Kadam Environmental Consultant, a NABL & MoEF&CC approved Laboratory.
- Upliftment of the socio -economic status of the nearby community and society are carried out on a continuous basis through various programmes run under the company's Corporate Social Responsibility (CSR) scheme.
- 7. A vast green belt as per the CPCB guidelines is being developed to curb the emission and to provide an aesthetic look.
- 8. Point wise compliance status of Environmental Clearance for GPPL is furnished herewith.

Compliance Status Report for "Environmental Clearance & CRZ Clearance" Accorded by the MoEF&CC for Gujarat Pipavav Port Limited Compliance Status on Environment & CRZ Clearance (Gujarat Pipavav Port Limited)

- 1. MOEF Ref. Letter No.: 10-91/2009-IA.III, dated 5 June 2012
- 2. MOEF Ref. Letter No.: 11-91/2009-IA.III, dated 18 Feb 2014
- 3. MOEF Ref. Letter No.: 11-91/2009-IA.III, dated 30 March 2015.
- 4. MOEF&CC Ref Letter No.: 11-91/2009-IA.III, dated 2 Sep 2019.

Sr. No.	Stipulation	Compliance Status			
35.	Specific Condition:				
1.	The landing jetty for the mooring of ferry crafts which facilitates transport of Shiyalbet Islanders to/from the Shiyalbet Island shall be upgraded with proper connectivity as committed.	Complied. Existing facility upgraded with concrete road facility, up to the jetty. External Paved Road of GPPL is also being used by the Villagers.			
2.	The coal shall be stored only in designated stock yard with dust control measures viz. wind screen of height at least 2 ft above the of coal stock, made of fabric/HDPE, water sprinkler assignment, green belt of at least three layers of suitable trees and scrubs. Use of creepers should also be exploded in consultation with the Forest Department.	 Complied. Major Steps Taken- Coal has been stored in dedicated, designed COAL YARD. WATER CURTAIN has been installed on windward side of yard, which blanket the area with very fine water spray. The yard is encircled by three meters high chain link fence with synthetic mesh all around the Coal yard and with three levels tree plantations. Creepers has also planted to make green canopy on the chain link fencing. Green cover has been upgraded by gap filling. Species planted as recommended by local Forest Officer. Coal water Re-circulation system is in place. 			

	Compliance Status Report for "Environm Accorded by the MoEF&CC for G			
3.	 The project Proponent shall provide additional plantation in the gaps to develop proper filter screen. (a) The entry and exit points for dumper trucks shall be suitably designed with loop in and loop out arrangement of traffic and a fabric mesh for acting as a filter barrier for coal dust. (b) Bus frequency for Shiyalbet Island residents should be increased during peak hours so as to reduce the waiting time to 10 minutes. 	Gap Filling and New Plantation/ sampling is being carried out on regular basis. Local villagers are engaged through local agency for green belt development works. Loop in & Loop Out Traffic Management is in practice and heavy penalty provision in port for the violation of traffic rules. Bus frequency increased for Shiyalbet		
4	The vehicle used for coal transportation to M/s. UltraTech Cement Ltd. at Jaffarabad shall be properly covered to prevent dust pollution.	Being Complied. All the raw material transportation out -side of port premises is being done only through covered trucks/ dumpers. Dedicated Safe Truck tarpaulin covering area is in place for covering the truck with tarpaulin.		
5.	16.5 Mcum dredged material out of total 18 Mcum is proposed to be utilized for reclamation purpose in port development. The rest shall be disposed of shore at the site suggested by NIOT.	Noted for Compliance.		
6.	PP shall adopt closed conveyer coal transport to the proposed power plants in the vicinity.	Noted for Compliance. At present no such facility has been set up near the port.		
7.	Consent for establishment shall be obtained from Gujarat pollution Control Board under Air and Water Act and a copy shall be submitted to the Ministry before start of any construction work at the site.	Complied. CTE order, vide its no. PC/CCA-AMR- 13(7)/GPCB ID 14808/115982, dated 22/06/2012. Which was valid up to 04/01/2017. The CTE was renewed and amended up to 30 April 2022, vide its order no. PC/CCA- AMR-13(7)/GPCB ID 14808/411575, dated 5/5/2017.		

Classification: Public

1967 1967 1967 1967 1967 1967	Compliance Status Report for "Environmental Clearance & CRZ Clearance" Accorded by the MoEF&CC for Gujarat Pipavav Port Limited				
8.	The dredge materials contain sand-46%, silt- 21% and clay 33 %. However, the proponent shall carry out chemical characteristics before disposal/using it for reclamation to ensure its suitability and prevent any likely impact.	Complied. The study of characterization has been done and submitted to MoEF&CC, DoEF, CPCB and GPCB, vide our letter no. APMT/ENV- 54/5269, dated 30/01/13.			
9. The storm water management shall be put in place before the commencement of the activities. Storm management report with technical details shall be submitted to RO of MoEF&CC within six months.		Being Complied. The Concept report prepared and submitted to RO of MoEF&CC, DoEF, CPCB & GPCB, vide letter no. APMT/ENV-44/3966, dated 23/11/12 and APMT/ENV-54/5269, dated 30/01/13.			
10.	The proponent shall provide minimum 100 meters buffer from the mangroves. The existing mangroves shall be documented with latest satellite map and shall be submitted to RO, MoEF&CC for compliance verification purpose.	Complied. 100 meters of buffer from mangroves is maintained. Documentation of existing Mangroves along with provision for maintaining 100 meters buffer are being maintained and report submitted to MoEF&CC, DoEF, and GPCB, vide letter no. APMT/ENV-54/5269, dated 30/01/13.			
11.	Requisite clearance including clearance from Petroleum and explosives Safety organization (PESO) formerly Explosive Department, Nagpur shall be obtained for establishment tank farms. All relevant provisions of MSIHC Rules 1989 shall be complied.	Complied. PESO License (for Fuel Station) vide no. P/WC/GJ/15/384(P 143282) is valid up to 31-12-2024. PESO permission vide no. G-22 (47) 162, dated; 10-April-2012 for Commissioning of upgraded Sea water Based Firefighting System for handling LPG, POL and Chemicals on bulk liquid jetty at Port Pipavav.			
		PESO permission vide no . G-22 (47) 162, dated; 29-Nov-2018 for Commissioning of			

Classification: Public

	Compliance Status Report for "Environmental Clearance & CRZ Clearance" Accorded by the MoEF&CC for Gujarat Pipavav Port Limited				
		Butadiene handling at bulk jetty no. 5 of Port Pipavav.			
12.	Green belt of not less than 33 % shall be developed and maintained all along the boundary.	 Being Complied. Total 2,55,742 plantation has been done over an area of 258 acre, with survival rate of more than 80 %. Plantation is being done on phased manner. 			
13.	The dry cargo shall be unloaded in to hopper and from hopper it will be taken through closed conveyor system to the storage yards.	Complied. Current closed conveyer is under structural integrity review. Till such time coal unloading is done through hopper with mechanical open and close system which delivers the cargo to dumpers. No coal dumping carried out on jetty complete operation is through hopers.			
14.	Mitigation plan for handling the dusty cargo/around storage yards as per presentation may be stipulated.	 Being Complied. An Environmental Steering Committee is formed at site to monitor and implement the best environmental practices as per mitigation plan/ guidelines issued by MoEF&CC, CPCB & GPCB. Continuous monitoring & assessment of plan/ guidelines is being carried out by the team on regular basis. 			
15.	There shall be no ground water drawl within CRZ area.	Complied. The Port has piped water (Narmada Water) connection by M/s. Gujarat Water Infrastructure Ltd Barwala. Withdrawal of ground water within CRZ area of Port is strictly prohibited and there is no ground water withdrawal in port area for any purpose.			

Classification: Public

	Compliance Status Report for "Environmental Clearance & CRZ Clearance" Accorded by the MoEF&CC for Gujarat Pipavav Port Limited				
1	16.	Sewage shall be treated, and the treatment facility shall be provided in accordance with the Coastal Regulation Zone notification, 2011.The disposal of treated water shall confirm the regulation of State pollution Control Board.	Complied. A modern technology, MBBR based Sewage Treatment Plant having capacity of 370 KLD for Residential Colony is installed and operational since June,2015. Another,80 KLD capacity mechanized tank STP is installed and operational near 370 KLD STP for Residential Colony. For Port, 25 KLD capacity STP is installed and operational near jetty.		
			Treated water from both the STP is being re- used for green belt development and as sprinkling purpose to reduce fugitive emissions.		
			Sample of STP inlet and Outlet is being analyzed by NABL & MoEF&CC approved laboratory and being submitted to the authorities.		
1	17.	Solid waste management shall be as per Municipal Solid waste (management and handling) Rules, 2000.	Being Complied. 3Types of bins (Bio-degradable, Non- biodegradable & hazardous wastes) placed in various locations across the port and in residential township. Solid waste is being segregated from these bins by local Vendors and being disposed of by them.		
			Plastic waste, wooden waste, E- waste, MS Scrap waste and HW are being collected from the site and stored in Hazardous Waste Storage area from there it is being sold out to authorized Recycler/Re-processors.		
			Organic Waste Converter Machine (OWC) is installed at the site for the conversion of Organic Waste in to the form of green Manure. <i>An Eco-friendly Initiative.</i>		

Classification: Public

1.0011

18.	The project shall be executed in such a manner that there shall not be any disturbance to the fishing activity.	Noted and Agreed.		
19.	It shall be ensured that there is no displacement of people houses or fishing activity as a result of the project.	Complied. No Displacement of people due to existing and/or proposed activities.		
20.	No construction works other than those permitted in Coastal Regulation Zone notification shall be carried out in Coastal Regulation Zone area.	Noted for Compliance.		
21.	The project proponent shall set up separate environment management cell for effective implementation of the stipulated environmental safeguards under the supervision of a Senior Executive.	Separate Environment Management Cell is		
22.	The funds earmarked for environment management plan shall be included in the budget and this shall not be diverted for any other purposes.	Being Complied. Separate Budget allotted for Environmenta protection in every financial year unde Budget Head HSSE [cost center (internal 242 and GL Account 522650 to 105610].		
36. 0	General Standards:			
1.	Appropriate measures must be taken while undertaking digging activities to avoid any likely degradation of water quality.	Noted for Compliance. All appropriate measures will be taken well in advance during start of Project Construction activities.		
2.	Fully support shall be extended to the officers of this Ministry/Regional Office by the project proponent during inspection of the project for monitoring purposes by furnishing full details and action plan including action taken reports	Noted & Adhered.		

7,88773

	in respect of mitigation measures and other environmental protection activities.	
3.	A six -monthly monitoring report shall need to be submitted by the project proponent to the Regional Office of this Ministry at Bhopal regarding the implementation of the stipulated conditions.	Being Complied. Half Yearly Compliance report is being submitted to Regional Office of MoEF&CC a Bhopal/ New Delhi, Gujarat Pollution Contro Board-Bhavnagar/ Gandhinagar, along with Environmental Parameters Monitoring reports & CSR details as per time line stipulated by MoEF&CC.
4.	Ministry of Environment & Forest or any other competent authority may stipulate any additional conditions or modify the existing ones, if necessary, in the interest of environment and the same shall be complied with.	Noted & Agreed.
5.	The ministry reserves the right to revoke this clearance if any of the conditions stipulated are not complied with the satisfaction of the Ministry.	Noted & Agreed.
6.	In the event of a change in project profile or change in the implementation agency, a fresh reference shall be made to the Ministry of Environment and Forest.	Noted for Compliance.
7.	The project proponents shall inform the Regional Office as well as the Ministry, the date of financial closure and final approval of the project by the concerned authorities and the date of start of land development work.	Complied. Existing project is self-financed. For Expansion Project, if lenders (Bank's involve will inform to Authorities well in advance.

7/107/1

APM Terminals-Pipavav

8.	Accorded by the MoEF&CC for G A copy of the clearance letter shall be marked to concerned Panchayat/local NGO, if any, from whom any suggestion/representation has been made received while processing the proposal.	
9.	Gujarat pollution control Board shall display a copy of the clearance letter at the Regional Office, district industries Centre and Collector's office/Tehsildar's Office for 30 days.	Complied.
10.	These stipulations would be enforced among others under the provisions of Water (prevention and control of pollution) Act 1974, the Air (prevention and control of pollution) Act 1981, the Environment (protection)Act, 1986, the Public Liability (Insurance)Act, 1991 and EIA notification, 1994, including the amendments and rules made thereafter.	Noted.
11.	All other statutory clearance such as the approvals for storage of diesel from Chief Controller of Explosives, Fire department, Civil Aviation Department, Forest Conservation Act, 1980 and Wild life (protection)Act, 1972 etc. shall be obtained, as applicable by the project proponents from the respective competent authorities.	Complied. PESO License (for Fuel Station) vide no P/WC/GJ/15/384(P 143282) is valid up to 31-12-2024.
12.	The project proponent shall advertise in at least two local Newspapers widely circulated in the region, one of which shall be in the vernacular language informing that the project has been accorded environmental clearance and copies of clearance letters are available with the Gujarat Pollution Control board and may also be seen on the website	Complied. Advertisement for EC approval published in two local News Papers, <u>AVADH TIMES</u> <u>AMRELI (in Gujarati) and FINANACIA EXPRESS</u> (in English, all edition) on 1 April-2015.

1501 / 1601 / 1607 / 1607 / 1607 / 1	Compliance Status Report for "Environm Accorded by the MoEF&CC for G	
	of the ministry of Environment and Forest at <u>http://www.envfor.nic.in.The</u> advertisement should be made within 10 days from the date of receipt of clearance letter and a copy of the same should be forwarded to the Regional Office of this ministry at Bhopal.	
13.	Environment clearance is subject to final order of the Hon'ble Supreme Court of India in the matter of Goa Foundation Vs. Union of India in Writ Petition (Civil)No.460 of 2004 as may be applicable to this project.	Noted. EC & CRZ Clearance is valid up to 04-June- 2022.
14.	A copy of the clearance letter shall be sent by the proponent to be concerned Panchayat, Zilla Parishad/municipal Corporation, urban Local Body and the Local NGO, if any, from whom suggestions/representations, if any, were received while processing the proposal. The clearance letter shall also be put on the website of the company by the proponent.	Complied. https://www.apmterminals.com/en/pipavav/ CSR/environment
15.	The proponent shall upload the status of compliance of the stipulated EC conditions, including results of monitored data on their website and shall update the same periodically. It shall simultaneously be sent to the Regional Office of MoEF, the respective Zonal Office of CPCB and the SPCB	Being Complied.https://www.apmterminals.com/en/pipavav/ CSR/environmentHalf yearly Compliance report is also being submitted in hard & soft copy to the concerned authorities.Last half yearly compliance report submitted on 20-May-2020, vide No. APMT/ENV/MoEF&CC/ EC&CRZ/20-21/8.
16.	The environmental statement for each financial year ending 31st March in FORM-V as is mandated to be submitted by the project proponent tot eh concerned State pollution Control Board as prescribed under the Environment (Protection)Rules, 1986 as amended subsequently, shall also be put on the website of the company along with the	Being Complied. Last Environment Statement Report is submitted in Form-V to the concerned Authorities vide no. APMT/ENV/GPCB/ES/20-21/14 dated; 18- Aug-2020.

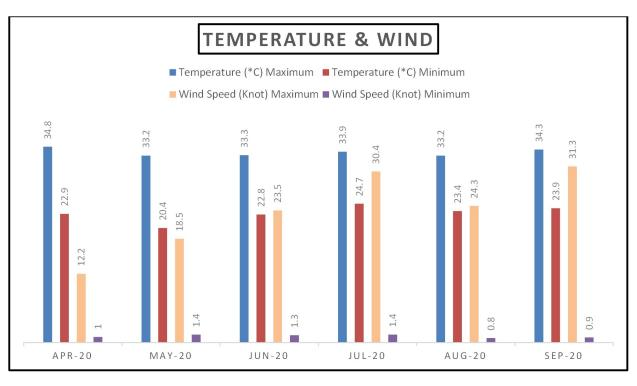
status of compliance of EC conditions and https://www.apmte shall also be sent to the respective Regional Offices of MoEF by e mail.

https://www.apmterminals.com/en/pipavav/ CSR/environment

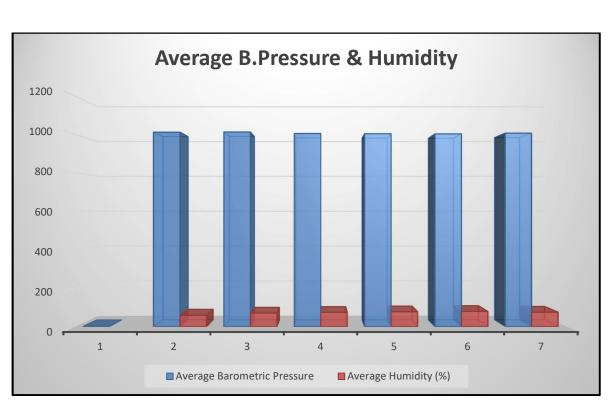
METEOROLOGICAL DATA OF APM PORT PIPAVAV

APM Port Pipavav has installed Meteorological Station at the roof of Marine Building, which are near to jetty. Details of Ambient Temperature, Wind Speed, Barometric Pressure, Humidity and Rain fall for the period April- 20 to Sep-20 are as:

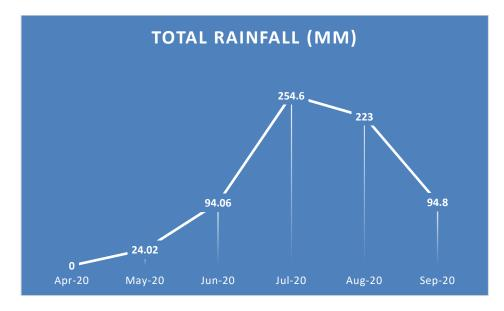
Month	Temperature (*C)		Wind Speed (Knot)		Average Bergmatria	Average	Total
	Maximum	Minimum	Maximum	Minimum	Barometric Pressure (Mb)	Humidity (%)	Rainfall (mm)
Apr-20	34.8	22.9	12.2	1.0	1011	59	0.0
May-20	33.2	20.4	18.5	1.4	1012	70	24.02
June-20	33.3	22.8	23.5	1.3	1004	74	94.06
July-20	33.9	24.7	30.4	1.4	1003	77	254.6
Aug-20	33.2	23.4	24.3	0.8	1002	79	223.0
Sep-20	34.3	23.9	31.3	0.9	1006	75	94.8



Ambient Temperature & Wind Speed Data for the Period April-20 to Sep-2020



Average Barometric Pressure & Humidity Data



Rain Fall Data for the Period April-2020 to Sep-2020

APM Terminals-Pipavav

Page 14 of 26

ENVIRONMENTAL MONITORING AT APM PORT PIPAVAV

1. Ambient Air Quality:

The scenario of existing Ambient Air Quality in the study area has been assessed through a network of 04 Ambient Air Quality locations which is inside & outside the port premises. One station is in buffer zone area and the rest 3 are in core zone area. The monitoring network in the air quality surveillance program has been established based on wind direction i.e. 1 location in upwind direction,2 locations are in downwind direction & 1 in crosswind direction.

A third party NABL & MOEF&CC accredited laboratory, M/s. Kadam Environmental Consultant has been entrusted for carrying our Environmental monitoring, analysis & reporting of environmental parameters at locations designated within and outside port premises.

Pre- calibrated Fine dust samplers have been used for carrying out ambient air quality monitoring in line with provisions of National Ambient Air Quality Standards-2009 (NAAQS). The parameters monitored are PM10, PM 2.5, Sulphur dioxide (SO2), Oxides of Nitrogen (NOx) & Carbon Mono Oxide (CO). Environmental Monitoring activities at the site not performed in the month of April-2020 and up to May-2020 due to the COVID-19 restrictions imposed by Gov. of India.

- 2. Flue Gas Emission: Stack emission for 3 no. DG sets, analyzed for the parameters Particulate Matter (PM), Oxides of Nitrogen (NOx) and Sulphur Di Oxide (SO2) and all the results are well within the CPCB/GPCB limits.
- 3. **Noise Environment:** Noise level being monitored in Ambient, Work zone & for Occupational area at approx.15 Locations on monthly basis. The noise levels at each location were recorded for 24 hours (Day & Night), using integrated sound level meter, and all the results are well within stipulated norms.
- 4. **Water Quality:** The existing status of water quality for sea water and surface water was assessed by collecting the water samples from sea, Narmada river and water storage tank established at site. The overall water quality parameters have been found to be below the stipulated permissible limits.
- 5. **Wastewater Quality:** Inlet & Outlet samples of sewage Treatment Plant of 25 KL and 450 KL are taken and analyzed, and all the parameters are well within the limits. Treated water is being re-used for Green Belt development within Port premises.
- 6. **Solid waste Analysis:** Solid waste is being taken care by Amreli Municipal Corporation approved vendor on day to day basis from port area along with residential colony. Test report of solid waste is well within standards.
- 7. **Soil Analysis:** Soil analysis is being carried out on half yearly basis and report is being submitted along Half yearly EC Compliance Report.
- 8. **Fugitive Emissions:** Fugitive emissions are being monitored in CHP area and on Jetty along with Ammonia Monitoring in Fertilizer shed on quarterly basis.

HAZARDOUS WASTE MANAGEMENT

A well-defined hazardous waste storage yard is established at site as per the guidelines, all the waste materials collected from the site is being stored here in a designated place and from HW storage yard it is being sold out to CPCB/GPCB registered Re-cyclers/Re-processors within stipulated time line as per Hazardous Waste Management Rules. Hazardous Waste Management Committee is formed at site for the disposal of waste as per the guidelines. Details of Hazardous waste disposed from the site is being submitted through Annual HW return.

BIO-MEDICAL WASTE MANAGEMENT

Bio-medical waste is being disposed of through M/s. Distromed (BMWTSD Facility)-Rajkot, which are authorized by GPCB. Details of waste disposed from the site is being submitted through Annual BMW return.

COVID-19: For the collection of Masks, face shield, Aprons & Hand globes a bio-waste designated bins are placed at various places in the Port Premises area. Bins are already marked with Bio-Hazard symbol. Bio-Waste from bins are being collected in yellow color-coded bags and being dispose to M/s. Distromed on every alternate day.

Green Belt Development:

A green belt is being developed along the port boundary, along the roads, in Residential Township & other available open spaces using native species avenue plantation as per the CPCB guidelines for curbing emission and providing aesthetic look.

2,55,742 trees covering an area of 258 acre, with survival rate of 80 % have already been planted till 30-Sep-2020. A nursery for growing the saplings, being used for plantation purposes, has also been established inside the port premises.

It is also planned to develop fruits garden & an herbal garden to create awareness & aesthetic view. Areas in front of various buildings and the entrance of port is being landscaped with green cover, shrubs, trees based on factors like climate, adaptability etc. **Criteria used for selection of species for greenbelt:**

• Fast growing

Classification: Public

- Thick canopy cover
- Perennial & evergreen
- Large leaf area index
- High sink potential
- Efficient in absorbing pollutants without affecting their growth
- Suitable for the local seasons



Greenery in Township



Aesthetic View of The Internal Roads Pollution Control Measures at GPPL



Dust Suppression Water Reservoir



Dust Suppression System





Coal Settling Tank

Automatic Dust Sweeping Machine





Tarpaulin Covered Truck



Internal RCC Roads



Green Curtain in Coal Yard



25 KLD STP at Port



Water Sprinkler in Coal yard



450 KLD STP for Residential Area



60 Acre of Mangroves in Port Area 500 Ha of Mangroves in Surat & Bharuch Area

APM Terminals-Pipavav

Page 19 of 26



Hazardous Waste Storage Yard



Green Belt Photographs

Classification: Public



APM Terminals-Pipavav



Mangroves Plantation within Port Area



Organic Waste Converter Machine

Classification: Public



Micro Meteorological Station at Port



Online Environmental Parameter Display Board installed at Main Gate of Port

Compliance Status Report for "Environmental Clearance & CRZ Clearance" Accorded by the MoEF&CC for Gujarat Pipavav Port Limited CORPORATE SOCIAL RESPONSIBILITY REPORT (CSR REPORT APR-2020 TO SEP-2020)

Tree Plantation: Project area: 25 Villages

Duration: April 2020 to Sep 2020 Numbers of plants: - 16251

Reasons behind this activity: -To protect environment, reduce carbon dioxide, healthy and green planet

Brief description: Trees and forests provide a habitat for many species of animals and plants. Tropical rainforests are among the most biodiversity habitats in the world. Trees provide shade and shelter, timber for construction, fuel for cooking and heating, and fruit for food as well as having many other uses.

Impact: Reducing erosion and moderating the climate, reduction of carbon dioxide from the atmosphere, shelter for related biotic resources, biomass for manure and fuel.

Sr	Villages	No plants	Sr	Villages	No plants
no			no		
1	Barpatoli	500	14	Utiya	233
2	Bhachadar	1056	15	Vavera	250
3	Charodiya	410	16	Davka	757
4	Chattadiya	117	17	Nigala	1097
5	Uchaiya	435	18	Devpar	240
6	Vad	2050	19	Divlo	276
7	Bherai	122	20	PIPAAV	4675
8	Rampara	62	21	Thavi	1337
9	Kadiyali	784	22	Hadmatiya	27
10	Kumbhariya	336	23	Rajparda	257
11	Zanjarda	705	24	Ganjavadar	45
12	Khakhbai	205	25	Jolapar	25
13	Nava gariya	250	26	Total	16251



Classification: Public



Total 23

Laser Irrigation

Project Area: -12 Villages Duration: April to Sep. 2020 Number of Laser Irrigation Unit: - 23 Ha.

Reason behind this activity: -

Need to create awareness about laser irrigation, how to this system is useful the farmers.

Brief description: Laser Irrigation is the best drip irrigation system for small-plot farmers - affordable, high quality, and easy-to-use. Without the need for expensive and complex emitters, these systems are priced at least 50% lower than traditional



commercially available drip irrigation systems. A small-plot family would be able to afford and purchase these systems that will produce enough to increase their income. After buying this system, farmers can recoup their initial investment in less than 6 months, with significant increases in income over the next 3-5 years



Classification: Public

<u>Varmiwash</u>

Project area:4 Villages Number of Varmiwash: 9 Duration: April to Sep. 2020

Reason behind this activity: - Turning farmers toward organic farming reduce cost of fertilizer.

Brief description: Varmiwash has gained popularity in both industrial and domestic settings because, as compared with conventional composting, it provides a

way to treat organic wastes more quickly. It also generates products that have lower salinity levels that are therefore more beneficial to plant mediums. Impact: Improve soil fertility and quality, reduce fertilizer and pesticide.

Sr.			Land Covered
No.	Villages	No farmers	(Ha)
1	Uchaiya	3	6
2	Barbtana	3	7
3	vad	2	5
4	Charodiya	1	2
		9	20

Varmi wash **Liquid maturing Used 121** farmers with 283 Ha land. In cotton Benefits: Reduce input cost, Pest repellent, increasing quality base yield **Outcomes:** Reduce cost of cultivation up to 15%, Improve soil heath Increasing quality base crop yield

APM Terminals-Pipavav

Page 23 of 26

Training and Capacity Building

Project Area: -Rajula 35 villages **Duration**: April to Sep. 2020 Number of Meeting: and Training 3500 farmers trained

Reason behind this activity: - Need to create awareness about environment, how to save the environment.

Brief description: Capacity building is the long-term, voluntary process of increasing the ability of a country to identify and solve its own problems and risks, and to maximize its opportunities. It involves both the mobilization of human, institutional and other resources and their subsequent strengthening and development.

kitchen Garden Initiative success story-



Project area: 7 Villages Duration: April to Sep. 2020

To obtain nutritional food, Kitchen gardening activity was done among BPL and Needy families. Increased production of Vegetable crop - approx. Amount Saved Rs. 2.50 lakhs in kharif

Kitchen gardening protection data

Classification: Public

Beni Members		gourd	g	Smooth Jourd	gourd	Rs	TOTAL	Rs
1 Thavi 43 259 146.5 4393.5 84.2 5	5052 14 [,]	1120 440	15400 2	18.05 87	722 248.25	12413	1151	47100

APM Terminals-Pipavav

Page 24 of 26

		Co	ompliano Ac			-						ance & /av Po			rance	,"	
2	Devpara	41	195	120.7	3621	77.95	4677	11	880	311.5	10903	166.65	6666	171.97	8599	859.77	35345
3	Divlo	46	221	151.5	4545	91	5460	12	960	383	13405	268.95	10758	271.35	13568	1177.8	48695.5
4	Kumbhariya	25	145	77.5	2325	42.05	2523	4	320	212.5	7438	128.8	5152	131.25	6563	596.1	24320
	total	250	1325	793	23781	466	27987	65	5200	2096	73369	1371	54852	1356	67814	6148	253002

Some of the CSR activities undertaken by APM Terminals, Gujarat Pipavav Port Ltd. related to COVID 19 and lock down are as follows.

- 1. **Food support to Needy and poor family:** We have distributed 1500 grocery kits among poor family belonging to Rampara, Divalo area, Devpara, Thavi area, Bherai, Kadiyali, Ningala, Kumbhariya, Pipavavdham and Shiyalbet villages.
- 2. **Uninterrupted supply of drinking water through 12 water ATMs**: 12 water ATMs are functional during lockdown period too, they are regularly monitored for quality. They are sanitized regularly, and social distancing marks are placed at every plant.
- 3. **Medical services for Livestock**: On an average we are attending to 6 medical cases daily related to cattle through mobile vet clinic. Yesterday at Shiyalbet a cow was very critical, our mobile vet clinic rushed to the spot and saved the cow.
- 4. **Education and tele. counselling**: Mobile based education support is regularly provided to the students and parents and villagers of Rampara, Devpara, Bherai, Shiyalbet, Kadiyali, Kumbhariya and other 28 villages of Rajula block.
- 5. **Sanitizer and mask distribution**: for health workers as recommended by the Govt Medical Officer BHO, Rajula we are providing sanitizer and mask to all PHC as well as urban health Centre Rajula, as per requirement.
- 6. We are also providing instant food packets among truck drivers.



APM Terminals-Pipavav







Page 26 of 26

APM Terminals-Pipavav

An ISO 9001-2015 Certified Company

(MoEF Approved)



AAQ4 = HOTEL PORT VIEW

871/B/3, Near Himalaya Machinery, GIDC Makarpura, Vadodara-10. Phone : **(O) 0265 - 6131000, 6131001**

ENVIRONMENTAL MONITORING REPORT

		8	AM APRII	AMBIENT AIR QUALITY DATA APRIL 2020 to SEPTEMBER 2020	UALITY DAT	FA)20			
			8	Locatio	ns and Conce	Locations and Concentrations (in $\mu\text{g}/\text{m}^3)$	tg/m ³)		
Months	Pollutants	AF	AAQ1	AA	AAQ2	AAQ3	03	AAQ4	24
		Min	Max	Min	Max	Min	Max	Min	Max
	PM10	56	63	43	50	62	69	63	67
	PM2.5	35	40	25	29	33	38	31	38
May-20	S02	5.55	6.94	8.86	9.45	8.28	9.21	9.85	10.86
	NO2	15.12	18.18	15.62	20.08	16.08	17.07	17.28	18.5
	СО	1401	1775	747	947	852	956	1133	1311
	PM10	51	61	46	51	41	52	43	49
	PM2.5	33	40	26	35	29	35	31	35
Jun-20	S02	5.55	6.75	6.04	9.45	7.25	8.77	9.9	10.86
	NO2	16.22	18.81	17.25	20.08	12.52	16.5	15.3	18.5
	СО	1734	1782	1501	1600	799	932	1179	1232
	PM10	53	62	42	49	39	44	39	49
	PM2.5	33	39	22	27	25	30	26	38
Jul-20	S02	6.30	6.9	7.07	9.6	7.52	9.06	8.19	10.89
	NO2	11.51	13.17	8.91	10.62	11.07	15.93	13.91	15.02
	СО	928	1180	893	1173	803	936	802	1125
	PM10	57	57	45	45	36	36	50	50
	PM2.5	34	34	23	23	28	28	39	39
Aug-20	S02	6.17	6.17	8.84	8.84	7.71	7.71	10.8	10.8
	NO2	11.36	11.36	10.91	10.91	14.07	14.07	11.89	11.89
	СО	1211	1211	812	812	1052	1052	1366	1366
	PM10	60	66	47	59	39	53	46	47
	PM2.5	32	39	20	23	31	37	40	45
Sep-20	S02	7.78	8.1	6.09	7.07	7.42	8.1	10.8	11.31
	NO2	12.17	12.9	10.18	12.19	13.28	14.42	10.69	12.33
	8	1497	1871	1054	1508	851	1206	1113	1136

AAQ = Ambient Air Quality

AAQ1 = Near Main Gate , AAQ2 = Near Admin Building , AAQ3 = Near Marine Building ,

An ISO 9001-2015 Certified Company

(MoEF Approved)

871/B/3, Near Himalaya Machinery, GIDC Makarpura, Vadodara-10. Phone : **(O) 0265 - 6131000, 6131001**



ENVIRONMENTAL MONITORING REPORT

А	APM Termin MBIENT NOISE PRIL 2020 to SE	MONITORIN	G	
Month / Locations	D	ау	Ni	ght
Month/Locations	Min	Мах	Min	Max
	May	-20		
Near Main Gate	65.4	71.8	64.4	67.1
Near Admin Building	56.1	63.2	51.5	56.5
Near Marine Building	67.9	74.3	65.5	68.4
HOTEL PORT VIEW	67.9	74	63.6	68.7
	Aug	·20		
Near Main Gate	63.4	70.5	64.5	71.2
Admin building	55.8	62.3	55.6	61.5
Marine Building	64.3	70.2	65.2	67.8
HOTEL PORT VIEW	64.8	71.7	65.3	68
	Sep-	20		
Near Main Gate	61.8	69.8	61.9	69.2
Admin building	54.6	61	53.2	60.2
Marine Building	61.5	69.5	62.9	66.5
HOTEL PORT VIEW	63.5	70	63.2	68.9

X Approved By -

An ISO 9001-2015 Certified Company

(MoEF Approved)

871/B/3, Near Himalaya Machinery, GIDC Makarpura, Vadodara-10. Phone : **(O) 0265 - 6131000, 6131001**



ENVIRONMENTAL MONITORING REPORT

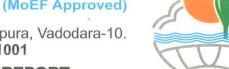
		AF	PM Terminals	Pipavav			
			Drinking Water	Quality			
		APRI	L 2020 TO SEPT	EMBER 2020			
		IS:10500			May-20		
Parameters	Units	1991:2012)		N	Aonitoring Location	on	
		(Acceptable Limits)	DW1	DW2	DW3	DW4	DW5
рН		6.5 to 8.5	7.85	7.77	7.33	7.91	7.78
Turbidity	NTU	1	<0.1	<0.1	<0.1	<0.1	<0.1
Colour (Hazen Units)	Pt-CO	5	<1	<1	<1	<1	<1
Sulphates	mg/L	200	58	59	62	71	54
Fluoride	mg/L	1	<0.05	<0.05	<0.05	< 0.05	< 0.05
Nitrate	mg/L	45	1.8	1.67	1.51	1.47	1.58
Phenolic Compound	mg/L	0.001	<0.001	<0.001	<0.001	<0.001	< 0.001
Aluminium	mg/L	0.03	< 0.03	< 0.03	< 0.03	< 0.03	< 0.03
Hexavalent Chromium	mg/L	2	< 0.02	< 0.02	< 0.02	< 0.02	< 0.02
Arsenic	mg/L	0.01	< 0.01	< 0.01	< 0.01	< 0.01	< 0.01
Boron	mg/L	0.5	< 0.05	< 0.05	< 0.05	< 0.05	< 0.05
Cyanide	mg/L	0.05	<0.05	< 0.05	< 0.05	< 0.05	< 0.05
Total Dissolved Solids	mg/L	500	372	361	402	372	384
Alkalinity	mg/L	200	42	42	50	51	47
Fotal Hardness	mg/L	200	200	230	230	220	210
Calcium	mg/L	75	20	24	20	24	28
Magnesium	mg/L	30	36	41	32	36	36
Residual Chlorine	mg/L	0.2	<0.1	<0.1	<0.1	<0.1	<0.1
Chlorides	mg/L	250	72	68	60	68	71
Cadmium	mg/L	0.003	< 0.003	< 0.003	< 0.003	< 0.003	< 0.003
Copper	mg/L	0.05	< 0.03	< 0.03	< 0.03	< 0.03	< 0.03
Lead	mg/L	0.01	< 0.01	< 0.01	<0.01	< 0.01	< 0.01
ron	mg/L	0.3	<0.05	<0.05	<0.05	< 0.05	< 0.05
Zinc	mg/L	5	< 0.03	<0.03	< 0.03	< 0.03	< 0.03
Mercury	mg/L	0.001	<0.001	<0.001	<0.001	< 0.001	< 0.001
Vlanganese	mg/L	0.1	<0.02	<0.02	<0.02	< 0.02	< 0.02
Ddour		Agreeable	Agreeable	Agreeable	Agreeable	Agreeable	Agreeable
Fotal Coliform	/100 ml	Shall not be	79	Absent	Absent	Absent	Absent
E. Coli	/100 ml	detectable in	Present	Absent	Absent	Absent	Absent

DW= Drinking Water DW1=DW1 (COAL YARD ,DW2= Drinking Water(JETTY NO 3), DW3 = NARMADARA RESERVOIR DW 4 = ENGI WORKSHOP DW5= SECURITY BARRAC

Approved By

An ISO 9001-2015 Certified Company

(MoEF Approved)



871/B/3, Near Himalaya Machinery, GIDC Makarpura, Vadodara-10. Phone : (O) 0265 - 6131000, 6131001

ENVIRONMENTAL MONITORING REPORT

		A	PM Terminals	Pipavav			
			Drinking Water	Quality			
		IS:10500 1991:2012			Jun-20		
Parameters	Units	(Acceptable		N	Aonitoring Locati	on	
		Limits)	DW1	DW2	DW3	DW4	DW5
рН		6.5 to 8.5	7.71	7.98	7.63	8.02	7.53
Turbidity	NTU	1	<0.1	<0.1	<0.1	<0.1	<0.1
Colour (Hazen Units)	Pt-CO	5	<1	<1	<1	<1	<1
Sulphates	mg/L	200	49	125	101	125	92
Fluoride	mg/L	1	< 0.05	< 0.05	0.55	<0.05	< 0.05
Nitrate	mg/L	45	1.47	1.58	0.32	1.65	1.52
Phenolic Compound	mg/L	0.001	< 0.001	< 0.001	< 0.001	< 0.001	< 0.001
Aluminium	mg/L	0.03	< 0.03	< 0.03	< 0.03	< 0.03	< 0.03
Hexavalent Chromium	mg/L	2	<0.02	< 0.02	<0.02	<0.02	< 0.02
Arsenic	mg/L	0.01	< 0.01	< 0.01	< 0.01	< 0.01	< 0.01
Boron	mg/L	0.5	< 0.05	< 0.05	< 0.05	< 0.05	< 0.05
Cyanide	mg/L	0.05	<0.05	<0.05	<0.05	< 0.05	< 0.05
Total Dissolved Solids	mg/L	500	187	399	385	355	388
Alkalinity	mg/L	200	52	48	48	54	51
Total Hardness	mg/L	200	210	200	210	230	210
Calcium	mg/L	75	26	26	26	24	20
Magnesium	mg/L	30	35	33	35	41	39
Residual Chlorine	mg/L	0.2	0.28	0.31	0.25	0.3	0.28
Chlorides	mg/L	250	94	130	128	108	129
Cadmium	mg/L	0.003	< 0.003	< 0.003	< 0.003	< 0.003	< 0.003
Copper	mg/L	0.05	< 0.03	< 0.03	< 0.03	< 0.03	< 0.03
Lead	mg/L	0.01	<0.01	<0.01	< 0.01	< 0.01	< 0.01
Iron	mg/L	0.3	<0.05	< 0.05	< 0.05	< 0.05	< 0.05
Zinc	mg/L	5	< 0.03	< 0.03	< 0.03	< 0.03	< 0.03
Mercury	mg/L	0.001	<0.001	<0.001	<0.001	<0.001	< 0.001
Manganese	mg/L	0.1	<0.02	<0.02	<0.02	<0.02	< 0.02
Odour		Agreeable	Agreeable	Agreeable	Agreeable	Agreeable	Agreeable
Total Coliform	/100 ml	Shall not be	Absent	Absent	Absent	Absent	Absent
E. Coli	/100 ml	detectable in	Absent	Absent	Absent	Absent	Absent

 DW= Drinking Water
 DW1=DW1 (SUVIDHA, DW2= Drinking Water(FERTILIZER SHED), DW3 = NARMADA RESERVOIR DW4= IT 09 DW5 =

For Kadam Environmental Consultants

An ISO 9001-2015 Certified Company

(MoEF Approved)

871/B/3, Near Himalaya Machinery, GIDC Makarpura, Vadodara-10. Phone : **(O) 0265 - 6131000, 6131001**



ENVIRONMENTAL MONITORING REPORT

	the second s	erminals Pipava ing Water Quality		
	1	IS:10500	Au	g-20
Parameters	Units	1991:2012(Accep	and the second se	g Location
		table Limits)	DW1	DW2
рН		6.5 to 8.5	7.35	7.74
Turbidity	NTU	1	9.7	3.5
Colour (Hazen Units)	Pt-CO	5	<1	<1
Sulphates	mg/L	200	58	53
Fluoride	mg/L	1	0.68	0.62
Nitrate	mg/L	45	0.77	0.71
Phenolic Compound	mg/L	0.001	<0.001	< 0.001
Aluminium	mg/L	0.03	<0.03	< 0.03
Hexavalent Chromium	mg/L	2	<0.02	< 0.02
Arsenic	mg/L	0.01	<0.01	< 0.01
Boron	mg/L	0.5	<0.05	< 0.05
Cyanide	mg/L	0.05	<0.05	< 0.05
Total Dissolved Solids	mg/L	500	550	492
Alkalinity	mg/L	200	60	90
Total Hardness	mg/L	200	190	160
Calcium	mg/L	75	53	59
Magnesium	mg/L	30	14	3
Residual Chlorine	mg/L	0.2	0.1	0.1
Chlorides	mg/L	250	137	117
Cadmium	mg/L	0.003	<0.003	<0.003
Copper	mg/L	0.05	< 0.03	< 0.03
Lead	mg/L	0.01	< 0.01	< 0.01
Iron	mg/L	0.3	<0.05	<0.05
Zinc	mg/L	5	<0.03	<0.03
Mercury	mg/L	0.001	<0.001	< 0.001
Manganese	mg/L	0.1	<0.02	<0.02
Odour		Agreeable	Agreeable	Agreeable
Total Coliform	/100 ml	Shall not be	Absent	Absent
E. Coli	/100 ml	detectable in	Absent	Absent

DW= Drinking Water DW1=NARMADA RES INLET ,DW2= NARMADA RES OUTLET

Approved By -

An ISO 9001-2015 Certified Company

(MoEF Approved)

871/B/3, Near Himalaya Machinery, GIDC Makarpura, Vadodara-10. Phone : **(O) 0265 - 6131000, 6131001**



ENVIRONMENTAL MONITORING REPORT

			APM Teri	ninals Pipava	v			
			Drinking	Water Quality				
		IS:10500			Sep	-20		
Parameters	Units	1991:2012(Accep			Monitorin			
And 1		table Limits)	DW1	DW2	DW3	DW4	DW5	DW6
рН		6.5 to 8.5	7.93	9.86	8.05	7.71	7.89	7.53
Turbidity	NTU	1	9.1	<1	<0.1	<0.1	<0.1	<0.1
Colour (Hazen Units)	Pt-CO	5	<1	<1	<1	<1	<1	<1
Sulphates	mg/L	200	84	53	59	60	63	56
Fluoride	mg/L	1	0.82	0.71	<0.05	<0.05	< 0.05	< 0.05
Nitrate	mg/L	45	0.65	0.83	1.23	1.58	1.7	1.41
Phenolic Compound	mg/L	0.001	<0.001	<0.001	< 0.001	<0.001	< 0.001	< 0.001
Aluminium	mg/L	0.03	<0.03	< 0.03	< 0.03	< 0.03	< 0.03	< 0.03
Hexavalent Chromium	mg/L	2	< 0.02	<0.02	<0.02	<0.02	<0.02	< 0.02
Arsenic	mg/L	0.01	< 0.01	< 0.01	< 0.01	< 0.01	< 0.01	< 0.01
Boron	mg/L	0.5	< 0.05	< 0.05	< 0.05	< 0.05	< 0.05	< 0.05
Cyanide	mg/L	0.05	< 0.05	< 0.05	< 0.05	< 0.05	< 0.05	< 0.05
Total Dissolved Solids	mg/L	500	556	376	216	292	240	244
Alkalinity	mg/L	200	70	100	41	46	58	53
Total Hardness	mg/L	200	180	150	110	180	160	140
Calcium	mg/L	75	51	58	20	24	24	22
Magnesium	mg/L	30	13	1	21	22	26	23
Residual Chlorine	mg/L	0.2	<0.2	0.89	1.33	1.06	1.11	1.19
Chlorides	mg/L	250	142	128	66.53	76	71.91	69.96
Cadmium	mg/L	0.003	< 0.003	< 0.003	< 0.003	< 0.003	< 0.003	< 0.003
Copper	mg/L	0.05	< 0.03	< 0.03	< 0.03	< 0.03	< 0.03	< 0.03
ead	mg/L	0.01	<0.01	< 0.01	< 0.01	< 0.01	< 0.01	< 0.01
ron	mg/L	0.3	< 0.05	< 0.05	< 0.05	< 0.05	< 0.05	< 0.05
Zinc	mg/L	5	< 0.03	< 0.03	< 0.03	< 0.03	< 0.03	< 0.03
Mercury	mg/L	0.001	< 0.001	< 0.001	< 0.001	< 0.001	< 0.001	< 0.001
Vlanganese	mg/L	0.1	< 0.02	<0.02	< 0.02	< 0.02	< 0.02	< 0.02
Ddour		Agreeable	Agreeable	Agreeable	Agreeable	Agreeable	Agreeable	Agreeable
Fotal Coliform	/100 ml	Shall not be	Absent	Absent	Absent	Absent	Absent	Absent
E. Coli	/100 ml	detectable in	Absent	Absent	Absent	Absent	Absent	Absent

DW= Drinking Water, DW1= Drinking Water(Narmada Reservoir water INLET),,DW2= Drinking Water(Narmada Reservoir water OUTLET),, DW3 = SUVIDHA. DW 4= SECURITY BARRAC, DW5=RAMPARA VILL.,DW6= FERTILIZER SHED

Approved By -

An ISO 9001-2015 Certified Company

(MoEF Approved)

871/B/3, Near Himalaya Machinery, GIDC Makarpura, Vadodara-10. Phone : **(O) 0265 - 6131000, 6131001**



ENVIRONMENTAL MONITORING REPORT

	minals Pipavav	
Ground	Water Quality	
		Jun-20
Parameters	Unit(SI)	Monitoring
		R1
рН		7.86
Temperature	OC	24.9
Sulphates	mg/L	62
Ammonical Nitrogen	mg/L	3.01
COD	mg/L	12
BOD(3days at 27)0C	mg/L	4
Total Dissolved solids	mg/L	384
Suspended solids	mg/L	12
Oil and Grease	mg/L	0.4
Arsenic	mg/L	<0.01
Total hardness	mg/L	120
Calcium Hardness	mg/L	90
Magnecium Hardness	mg/L	30
Chlorides	mg/L	63
Lead	mg/L	< 0.01
Mercury	mg/L	< 0.001
Total Chromium	mg/L	<0.02
Total Coliform	MPN/100	Absent
E Coli.	N.A.	Absent

GW = Ground Water R = RAIN WATER

Approved By

An ISO 9001-2015 Certified Company

(MoEF Approved)

871/B/3, Near Himalaya Machinery, GIDC Makarpura, Vadodara-10. Phone : **(O) 0265 - 6131000, 6131001**



ENVIRONMENTAL MONITORING REPORT

APM Ter	minals Pipavav	
Ground	Water Quality	
		Jul-20
Parameters	Unit(SI)	Monitoring
		GW 1
рН		8.25
Temperature	OC	25.2
Sulphates	mg/L	64
Ammonical Nitrogen	mg/L	< 0.05
COD	mg/L	<5
BOD(3days at 27)0C	mg/L	<2
Total Dissolved solids	mg/L	436
Suspended solids	mg/L	<2
Oil and Grease	mg/L	<1
Arsenic	mg/L	< 0.01
Total hardness	mg/L	180
Calcium Hardness	mg/L	84
Magnecium Hardness	mg/L	96
Chlorides	mg/L	15
Lead	mg/L	< 0.01
Mercury	mg/L	< 0.001
Total Chromium	mg/L	<0.02
Total Coliform	MPN/100	Absent
E Coli.	N.A.	Absent
GW = Ground Water R =WELL V	VATER	

Approved By

An ISO 9001-2015 Certified Company

(MoEF Approved)

871/B/3, Near Himalaya Machinery, GIDC Makarpura, Vadodara-10. Phone : **(O) 0265 - 6131000, 6131001**



ENVIRONMENTAL MONITORING REPORT

APM Terminals Pipavav Ground Water Quality May-20				
Parameters	Unit(SI)	Monitoring Location		
Parameters	Unit(SI)	M 1		
pН		7.94		
Dissolved oxygen	mg/L	6.2		
BOD (3 days at 27 °C)	mg/L	<2		
Oil & Grease	mg/L	<1		

3	APM Terminals	Pipavav
	Ground Water	Quality
	Jun-20	
Parameters	Linit/SI)	Monitoring Location
Parameters	Unit(SI)	M 1
рН		7.9
Dissolved oxygen	mg/L	4.8
BOD (3 days at 27 °C)	mg/L	4
Oil & Grease	mg/L	<1

An ISO 9001-2015 Certified Company

(MoEF Approved)

871/B/3, Near Himalaya Machinery, GIDC Makarpura, Vadodara-10. Phone : **(O) 0265 - 6131000, 6131001**



ENVIRONMENTAL MONITORING REPORT

ΑΡΜ Τ	erminals Pipav	av				
Surfa	ace Water Quality	p.				
Jun-20						
Parameters	Unit(SI)	Monitoring Location				
i didileters	Unic(SI)	SW1				
рН		7.38				
Temperature	0C	25.8				
Sulphates	mg/L	7				
Ammonical Nitrogen	mg/L	2.77				
COD	mg/L	28				
BOD(3days at 27)0C	mg/L	9				
Total Dissolved solids	mg/L	1581				
Suspended solids	mg/L	19				
Oil and Grease	mg/L	0.4				
Arsenic	mg/L	<0.01				
Total hardness	mg/L	100				
Calcium Hardness	mg/L	80				
Magnecium Hardness	mg/L	20				
Chlorides	mg/L	144				
Lead	mg/L	<0.01				
Mercury	mg/L	<0.001				
Total Chromium	mg/L	<0.02				
SW= Surface Water						
SW1=POND						

For Kadam Environmental Consultants

An ISO 9001-2015 Certified Company

(MoEF Approved)

871/B/3, Near Himalaya Machinery, GIDC Makarpura, Vadodara-10. Phone : **(O) 0265 - 6131000, 6131001**



ENVIRONMENTAL MONITORING REPORT

ParametersUnit(SI)SW1pH8.22Temperature0CSulphatesmg/LSulphatesmg/LAmmonical Nitrogenmg/LCODmg/LSOD(3days at 27)0Cmg/LTotal Dissolved solidsmg/LSuspended solidsmg/LArsenicmg/LColl and Greasemg/LArsenicmg/LTotal hardnessmg/LMagnecium Hardnessmg/LSuspended solidsmg/LMagnecium Hardnessmg/LArsenicmg/LMagnecium Hardnessmg/LSuspended solidsmg/LSuspended solidsmg/LArsenicmg/LSuspended solidsmg/LSuspended solidsmg/LSuspended solidsmg/LSuspended solidsmg/LSuspended solidsmg/LArsenicmg/LSuspended solidsmg/LSuspended solidsmg/L <th colspan="7">Surface Water Quality Jul-20</th>	Surface Water Quality Jul-20						
pHSw1pH8.22TemperatureOC24.8Sulphatesmg/L67Ammonical Nitrogenmg/L<0.05CODmg/L<5BOD(3days at 27)0Cmg/L<2Total Dissolved solidsmg/L428Suspended solidsmg/L<2Oil and Greasemg/L<1Arsenicmg/L<0.01Total hardnessmg/L171Calcium Hardnessmg/L86Magnecium Hardnessmg/L14Leadmg/L<0.01Mercurymg/L<0.001	Parameters	Unit(SI)	Monitoring Location				
TemperatureOC24.8Sulphatesmg/L67Ammonical Nitrogenmg/L<0.05CODmg/L<5BOD(3days at 27)0Cmg/L<2Total Dissolved solidsmg/L428Suspended solidsmg/L<2Oil and Greasemg/L<1Arsenicmg/L<0.01Total hardnessmg/L86Magnecium Hardnessmg/L85Chloridesmg/L14Leadmg/L<0.01	nU						
Sulphatesmg/L67Ammonical Nitrogenmg/L<0.05							
Ammonical Nitrogenmg/L<0.05CODmg/L<5							
CODmg/L<5BOD(3days at 27)0Cmg/L<2		mg/L	01				
BOD(3days at 27)0Cmg/L<2Total Dissolved solidsmg/L428Suspended solidsmg/L428Oil and Greasemg/L<1	Ammonical Nitrogen	mg/L	< 0.05				
Total Dissolved solidsmg/L428Suspended solidsmg/L<2	COD	mg/L	<5				
Suspended solidsmg/L<2Oil and Greasemg/L<1	BOD(3days at 27)0C	mg/L	<2				
Oil and Greasemg/L<1Arsenicmg/L<0.01	Total Dissolved solids	mg/L	428				
Arsenicmg/L<0.01Total hardnessmg/L171Calcium Hardnessmg/L86Magnecium Hardnessmg/L85Chloridesmg/L14Leadmg/L<0.01	Suspended solids	mg/L	<2				
Total hardnessmg/L171Calcium Hardnessmg/L86Magnecium Hardnessmg/L85Chloridesmg/L14Leadmg/L<0.01	Oil and Grease	mg/L	<1				
Calcium Hardnessmg/L86Magnecium Hardnessmg/L85Chloridesmg/L14Leadmg/L<0.01	Arsenic	mg/L	< 0.01				
Magnecium Hardnessmg/L85Chloridesmg/L14Leadmg/L<0.01	Total hardness	mg/L	171				
Chloridesmg/L14Leadmg/L<0.01	Calcium Hardness	mg/L	86				
Bit Bit Constraint Lead mg/L <0.01	Magnecium Hardness	mg/L	85				
Mercury mg/L <0.001	Chlorides	mg/L	14				
	Lead	mg/L	< 0.01				
Total Chromium mg/L <0.02	Mercury	mg/L	< 0.001				
	Total Chromium	mg/L	<0.02				
	SW1=DHATARWADI RIVER river	water					

An ISO 9001-2015 Certified Company

(MoEF Approved)

871/B/3, Near Himalaya Machinery, GIDC Makarpura, Vadodara-10. Phone : **(O) 0265 - 6131000, 6131001**



ENVIRONMENTAL MONITORING REPORT

APM Terminals Pipavav Surface Water Quality Aug-20						
الم	. ,	SW1				
рН —		8.54				
Temperature	0C	25.2				
Sulphates	mg/L	109				
Ammonical Nitrogen	mg/L	0.46				
COD	mg/L	16				
BOD(3days at 27)0C	mg/L	5				
Total Dissolved solids	mg/L	1104				
Suspended solids	mg/L	8				
Oil and Grease	mg/L	0.4				
Arsenic	mg/L	<0.01				
Total hardness	mg/L	204				
Calcium Hardness	mg/L	118				
Magnecium Hardness	mg/L	86				
Chlorides	mg/L	347				
Lead	mg/L	<0.02				
Mercury	mg/L	<0.02				
Total Chromium	mg/L	<0.02				
SW= Surface Water						

Approved By-

An ISO 9001-2015 Certified Company

(MoEF Approved)

871/B/3, Near Himalaya Machinery, GIDC Makarpura, Vadodara-10. Phone : **(O) 0265 - 6131000, 6131001**



ENVIRONMENTAL MONITORING REPORT

APM Terminals Pipavav Surface Water Quality

Sep-20

Darametera	11=====================================		Monitoring Location		
Parameters	Unit(SI)	SW1	SW2	SW3	
рН		6.9	8.01	8.8	
Temperature	OC	25.2	25.3	25.1	
Sulphates	mg/L	105	98	88	
Ammonical Nitrogen	mg/L	0.5	0.46	0.4	
COD	mg/L	20	29	32	
BOD(3days at 27)0C	mg/L	4	5	9	
Total Dissolved solids	mg/L	1096	1050	1192	
Suspended solids	mg/L	7	4	8	
Oil and Grease	mg/L	<1	<1	<1	
Arsenic	mg/L	< 0.01	< 0.01	< 0.01	
Total hardness	mg/L	216	210	224	
Calcium Hardness	mg/L	106	102	126	
Magnecium Hardness	mg/L	110	108	98	
Chlorides	mg/L	322	342	410	
Lead	mg/L	<0.02	<0.02	<0.02	
Mercury	mg/L	<0.02	<0.02	<0.02	
Total Chromium	mg/L	<0.02	<0.02	<0.02	
SW= Surface Water				Auto	

An ISO 9001-2015 Certified Company

(MoEF Approved)

871/B/3, Near Himalaya Machinery, GIDC Makarpura, Vadodara-10. Phone : **(O) 0265 - 6131000, 6131001**



ENVIRONMENTAL MONITORING REPORT

APM Terminals Pipavav SEWAGE WATER ANALYSIS REPORT (APRIL 2020 to SEPT, 2020)

TOWNSHIP

		Concentration of Pollutants (STP Outlet)					
	STP Outlet	pН	BOD	COD	TSS	Oil & Grease	Residual Chlorine
PERMIS	SIBLE LIMITS: mg/I	5.5 to 9.0	10.00	50.00	50.00	10.00	
	May-20	6.98	21	69	20	<1	4.5
	Aug-20	6.92	16	54	10	<1	6.91
	Sep-20	7.28	9	61	. 13	<1	6.03

JETTY

		Concentr	ation of Po	llutants (S	TP Outlet)	J
STP Outlet	pН	BOD	COD	TSS	Oil & Grease	Residual Chlorine
PERMISSIBLE LIMITS: mg/I	5.5 to 9.0	10.00	50.00	50.00	10.00	
Jun-20	6.91	18.00	61.00	10.00	<1	<0.1
Jul-20	7.26	18	65	10	<1	<0.1
Sep-20	6.85	13	49	11	<1	< 0.1

Aut

An ISO 9001-2015 Certified Company

871/B/3, Near Himalaya Machinery, GIDC Makarpura, Vadodara-10. Phone : **(O) 0265 - 6131000, 6131001**



ENVIRONMENTAL MONITORING REPORT

APM Terminals Pipavav SEWAGE WATER ANALYSIS REPORT (APRIL 2020 to SEPT, 2020)

(MoEF Approved)

		Concentration of Pollutants (STP Inlet)						
	STP Inlet	pН	BOD	COD	TSS	Residual Chlorine	Oil & Grease	
PERMISS	SIBLE LIMITS: mg/I							
	May-20	6.8	105	350	71	<0.1	<1	
	Aug-20	6.68	103	343	54	<0.1	<1	
	Sep-20	6.95	94	368	72	<0.1	<2	

		Concentration of Pollutants (STP Inlet)					
S	TP Inlet	pН	BOD	COD	TSS	Residual Chlorine	Oil & Grease
PERMISSIE	BLE LIMITS: mg/I			••			
	Jun-20	6.78	109	361	70	<0.1	<1
	Jul-20	6.66	109	362	14	<0.1	<1
	Sep-20	6.9	103	360	68	< 0.1	<1

An ISO 9001-2015 Certified Company

(MoEF Approved)

871/B/3, Near Himalaya Machinery, GIDC Makarpura, Vadodara-10. Phone : **(O) 0265 - 6131000, 6131001**



APM Terminals Pipavav OCCUPATIONAL NOISE MONITORING (APRIL 2020 to SEPT, 2020)

	Day	1	NIC	GHT
Month/Locations —	Min	Мах	Min	Мах
. N	/lay-20			
Medical center (silence Zone)	54.1	49.5		
Colony Gate (Residential Area)	58	54.2		
Admin Building (Industrial Area)	60.2	58.2		
J	un-20			
Medical Center (Silent Zone)	54.8	48.7		
Front of Suvidha Store (Commercial Zone	69.1	58.2		
Security Gate 2 (Industrial Zone)	75.1	63.5		
Township Gate (Residential Zone)	66.2	52.3		
A	Aug-20			
Suvidha Store	46.2	72	32.6	53.3
Township Gate	48.4	76.2	45.8	66.4
Security Gate No 2	31.5	57.9	30.5	52.4
Medical Centre	31.8	56.1	31.5	54.9
S	Sep-20			
Railway Construction	52.3	72.6		
RMCG Yard	55.8	75		
Fire Office	35.8	73.9		
Marine Building Office	35.9	65.8		
Jetty	58.4	81.2		





An ISO 9001-2015 Certified Company

(MoEF Approved)

871/B/3, Near Himalaya Machinery, GIDC Makarpura, Vadodara-10. Phone : (O) 0265 - 6131000, 6131001



ENVIRONMENTAL MONITORING REPORT

APM Terminals Pipavav OCCUPATIONAL NOISE MONITORING (APRIL 2020 to SEPT, 2020)

Month/Locations	Da	ау
Month/Eocations	Min	Max
May-20		
Engineering Workshop	78.6	68.2
Custom Gate	73.5	64.7
Gate No. 1	75.9	61.7
Jetty	73.4	65.2
Fertilizer Shed	77.5	68.9

APM Terminals OCCUPATIONAL NOISE (MAY 2020 to SE	MONITORING		
Month/Locations	Day		
	Min	Max	
Jun-20			
Engineering Workshop	92.8	74.9	
Marine Building	69.2	57.8	

OCCUPATIO	erminals Pipav NAL NOISE MONIT 2020 to SEPT, 20	ORING		
	Day		NIGHT	
Month/Locations	Min	Max	Min	Max
	Aug-20			
Engineering Workshop	38.2	74.8	35.7	71.7
Fertilizer Shed	67.4	86.6	51.2	76.4
Narmada Reserve Wire	56.7	84.1	38.7	60.5
Call Yard	61.2	78.3	50.4	70.4
Jetty No 3	62.5	81.2	40.9	69.2
Utsav Yard	51.8	75.6	40.6	66.7

APM Terminals OCCUPATIONAL NOISE N	NONITORING	
(APRIL 2020 to SE		ay
Month/Locations	Min	Max
Sep-20		
Gate No. 1	56.1	78.7
Medical Centre	51.1	74.8
WTP(Narmada)	52.5	75.8
Pre Gate	62.8	78.7
Fertilizer Shed	57.2	74.5
Engineering Workshop	45.4	81.3

An ISO 9001-2015 Certified Company

(MoEF Approved)

871/B/3, Near Himalaya Machinery, GIDC Makarpura, Vadodara-10. Phone : **(O) 0265 - 6131000, 6131001**



ENVIRONMENTAL MONITORING REPORT

APM Terminals Pipavav Ground Water Quality May-20

Parameters	Unit(SI)	Monitori ng Location	
		UO 1	
Poly chlorinated Biphenyls (PCBs)	mg/L	<0.001	
Lead	ppm	0.05	
Arsenic	ppm	0.04	
Cadmium	ppm	0.53	
Chromium	ppm	<0.02	
Nickel	ppm	0.07	
Poly Aromatic Hydrocarbons (PAH)	%	0.0026	
		AU	

An ISO 9001-2015 Certified Company

(MoEF Approved)

871/B/3, Near Himalaya Machinery, GIDC Makarpura, Vadodara-10. Phone : **(O) 0265 - 6131000, 6131001**



ENVIRONMENTAL MONITORING REPORT



APM Terminals Pipavav Ground Water Quality May-20

Parameters	Unit(SI)	Monitori ng Location	
		UO 1	
pH (10% solution)		8.09	
Moisture Content	%	7.74	
Bulk Density	gm/ml	0.3613	
Organic Carbon	%	24.6	
Total Nitrogen	%	0.82	
Gross Calorific Value	kcal/kg	1596	

Approved By

An ISO 9001-2015 Certified Company

(MoEF Approved)

871/B/3, Near Himalaya Machinery, GIDC Makarpura, Vadodara-10. Phone : **(O) 0265 - 6131000, 6131001**



ENVIRONMENTAL MONITORING REPORT

APM Terminals Pipavav Ground Water Quality Sep-20					
Devenuetoria	$ _{rit}$ (C1)	RESULT			
Parameters	Unit (SI)	\$1	S2	S3	S4
рН		7.34	7.29	7.2	7.16
Conductivity	µmhos/cm	1125	1621	1509	1517
Exchangeable Calcium	gm/kg	8	7	5	7
Exchangeable Magnesium	gm/kg	11	13	9	13
Sodium	gm/kg	0.41	0.4	0.41	0.42
Potassium	gm/kg	0.26	0.15	0.15	0.21
Phosphorous	gm/kg	0.02	0.05	0.02	0.04
Sulphate	gm/kg	12.34	12.38	12.42	12.22
Organic Matter	gm/kg	1.08	0.41	0.77	0.49
Aluminium	gm/kg	<0.2	<0.2	<0.2	<0.2
Manganese	gm/kg	0.26	0.18	0.18	0.24
Iron	gm/kg	0.4	0.44	0.31	0.37
Zinc	gm/kg	0.017	0.008	0.016	0.01
Texture		Sandy Loam	Sandy Loam	Sandy Loam	Sandy Loam
Chloride	gm/kg	112	98		108
Organic Carbon	%	0.84	0.55	0.34	0.56
SAR		1.29	0.772	0.469	0.721
Boron	gm/kg	< 0.05	< 0.05	<0.05	<0.05
Ion Exchange Property	meq/100gm	15.28	16.52	15.84	14,08